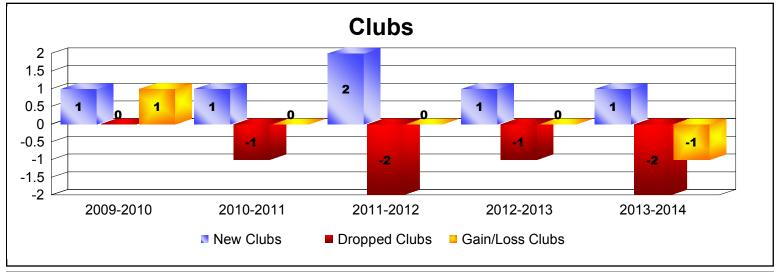
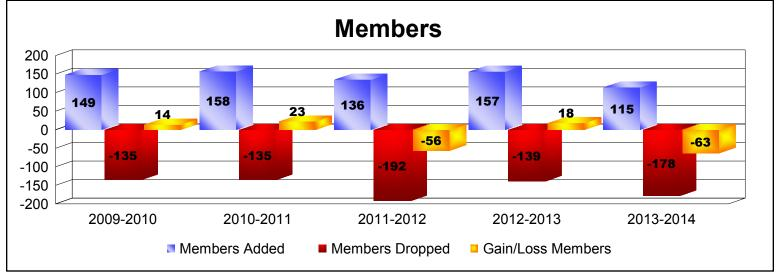
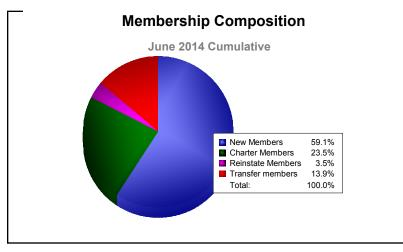
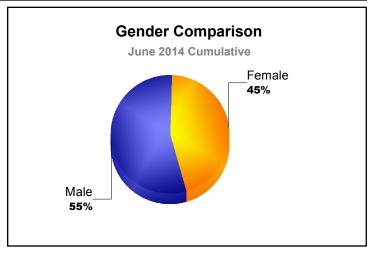
| Year | New Clubs | Dropped Clubs | Gain/ Loss Clubs | New Members | Charter Members | Reinstate Members | Transfer Members | Total Member Added | Total Members Dropped | Gain/ Loss Members |
|-----------|--------------|------------------|------------------------|----------------|--------------------|----------------------|---------------------|--------------------------|-----------------------------|--------------------------|
| 2009-2010 | 1 | 0 | 1 | 104 | 22 | 10 | 13 | 149 | -135 | 14 |
| 2010-2011 | 1 | -1 | 0 | 116 | 22 | 9 | 11 | 158 | -135 | 23 |
| 2011-2012 | 2 | -2 | 0 | 65 | 51 | 9 | 11 | 136 | -192 | -56 |
| 2012-2013 | 1 | -1 | 0 | 122 | 23 | 4 | 8 | 157 | -139 | 18 |
| 2013-2014 | 1 | -2 | -1 | 68 | 27 | 4 | 16 | 115 | -178 | -63 |
| Average | 1 | -1 | 0 | 95 | 29 | 7 | 12 | 143 | -156 | -13 |



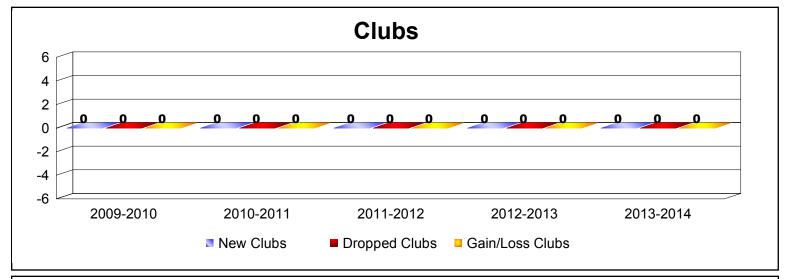


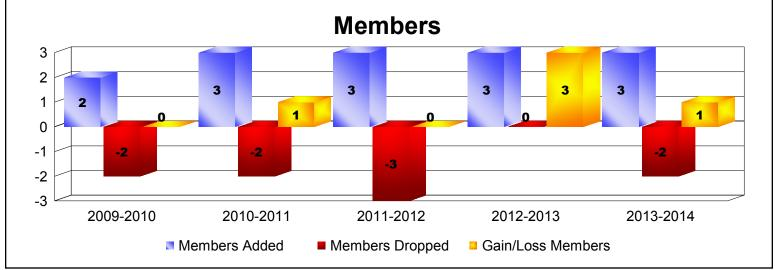


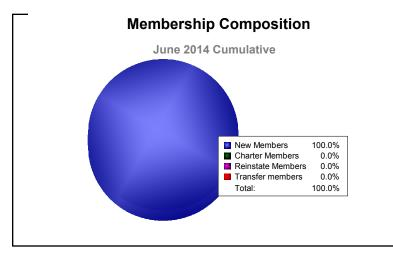


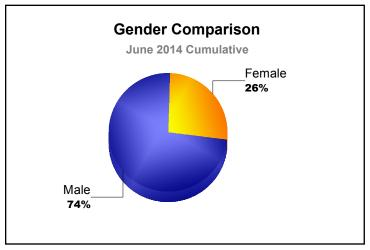
MBR0065 Page 1 of 2 9/2/2014 12:32:57PM

| Year | New Clubs | Dropped Clubs | Gain/ Loss Clubs | New Members | Charter Members | Reinstate Members | Transfer Members | Total Member Added | Total Members Dropped | Gain/ Loss Members |
|-----------|--------------|------------------|------------------------|----------------|--------------------|----------------------|---------------------|--------------------------|-----------------------------|--------------------------|
| 2009-2010 | 0 | 0 | 0 | 1 | 0 | 1 | 0 | 2 | -2 | 0 |
| 2010-2011 | 0 | 0 | 0 | 3 | 0 | 0 | 0 | 3 | -2 | 1 |
| 2011-2012 | 0 | 0 | 0 | 3 | 0 | 0 | 0 | 3 | -3 | 0 |
| 2012-2013 | 0 | 0 | 0 | 3 | 0 | 0 | 0 | 3 | 0 | 3 |
| 2013-2014 | 0 | 0 | 0 | 3 | 0 | 0 | 0 | 3 | -2 | 1 |
| Average | 0 | 0 | 0 | 3 | 0 | 0 | 0 | 3 | -2 | 1 |









MBR0065 Page 2 of 2 9/2/2014 12:32:57PM